
Easy Coaster Crochet Pattern Amy Wright

Welcome to the enchanting world of crochet coasters, where artistry and functionality intertwine seamlessly. In this comprehensive guide, we embark on an exploration of easy coaster crochet patterns, guided by the renowned crochet designer Amy Wright. Her patterns are renowned for their simplicity, elegance, and versatility, making them accessible to both seasoned crocheters and aspiring enthusiasts alike.

As you delve into this guide, you'll discover a treasure trove of coaster patterns that cater to diverse tastes and décor styles. From classic granny squares to intricate mandalas, each pattern promises a unique and captivating crocheting experience.



Easy Coaster: Crochet Pattern by Amy Wright		
★★★★★ 4	.8 out of 5	
Language	: English	
File size	: 1062 KB	
Text-to-Speech	: Enabled	
Screen Reader	: Supported	
Enhanced typesetting : Enabled		
Print length	: 11 pages	



Materials for Easy Coaster Crochet Patterns

Embarking on a coaster crocheting journey requires a few essential materials:

- Yarn: Choose worsted weight yarn in your preferred colors and textures.
- Crochet hook: Select a hook size recommended for the yarn you've chosen.
- **Scissors:** For precise cutting.
- Yarn needle: To weave in loose ends.
- Stitch markers (optional): To mark specific points in your pattern.

Easy Coaster Crochet Patterns by Amy Wright

Amy Wright's collection of easy coaster crochet patterns offers a wide array of designs to suit your every need. Here are a few popular choices:

- Granny Square Coaster: This timeless pattern is a staple in any crocheter's repertoire. Its simplicity and versatility make it perfect for beginners and experienced crocheters alike.
- Mandala Coaster: For those seeking a touch of bohemian flair, the mandala coaster pattern is sure to captivate. Its intricate circular design adds an elegant touch to any living space.
- Chevron Coaster: If you're drawn to geometric patterns, the chevron coaster pattern offers a striking and modern touch. Its zig-zag design adds a dynamic element to your home décor.
- Flower Coaster: Bring a touch of nature indoors with the charming flower coaster pattern. Its delicate petals create a cheerful and welcoming ambiance.

Step-by-Step Instructions for Easy Coaster Crochet Patterns

Now, let's dive into the enchanting process of creating your own easy coaster crochet patterns:

Creating a Basic Coaster

- 1. Make a slip knot and secure it onto your crochet hook.
- 2. Chain 4 and close into a ring with a slip stitch.
- 3. Chain 3 (counts as a double crochet).
- 4. Double crochet 11 times into the ring.
- 5. Close the round with a slip stitch into the 3rd chain from the beginning.
- 6. Chain 3.
- 7. Double crochet twice into each double crochet around.
- 8. Close the round with a slip stitch into the 3rd chain from the beginning.
- 9. Continue crocheting rounds, following the pattern instructions, until you reach the desired size.
- 10. Fasten off and weave in loose ends.

Customizing Your Coaster

The beauty of easy coaster crochet patterns lies in their adaptability. You can personalize your coasters by experimenting with different yarn colors, textures, and embellishments. Here are some creative ideas:


 Color combinations: Explore vibrant color combinations to create coasters that complement your décor.

- Yarn textures: Experiment with different yarn textures, such as cotton, acrylic, or wool, to add depth and interest.
- Embellishments: Add a touch of whimsy by embellishing your coasters with beads, tassels, or embroidery.

Embracing the art of easy coaster crochet patterns by Amy Wright opens up a world of creative possibilities. With a few simple steps and a touch of imagination, you can transform ordinary yarn into extraordinary coasters that uplift your living spaces and impress your loved ones.

So, gather your materials, choose your favorite pattern, and embark on a delightful crocheting journey. Let the easy coaster crochet patterns by Amy Wright guide you towards creating a symphony of colors, textures, and shapes that will bring joy to your home.


Happy crocheting!



Easy Coaster: Crochet Pattern by Amy Wright ★ ★ ★ ★ ★ 4.8 out of 5 Language : English Eile size


File size	÷	1062 KB
Text-to-Speech	;	Enabled
Screen Reader	;	Supported
Enhanced typesetting	;	Enabled
Print length	:	11 pages





Death on Stage: Euphemia Martins Mystery 16

Synopsis In the heart of London's vibrant theater district, tragedy strikes as renowned actress Eleanor Whitfield collapses on stage during a...



The Fed and the Future of Wealth in America: Unlocking the Pathways to Economic Prosperity

The Federal Reserve System (the Fed) is the central bank of the United States. It plays a critical role in shaping the...